ACERINOX Q1 2020 RESULTS PRESENTATION

24 APRIL 2020





Disclaimer



This document may contain forward-looking information and statements about ACERINOX, S.A., its subsidiaries and/or its management.

These forward-looking statements include financial projections and estimates and their underlying assumptions, and statements regarding the intent, belief or current expectations or forecasts of ACERINOX, S.A. and/or its management, as well as statements regarding future performance, plans, objectives, operations, business, strategy, capital expenditures, results of operations, markets and products. These forward-looking statements or forecasts may also include assumptions regarding future economic and other conditions, such as future nickel or chrome prices and, in general, are subject to risks, uncertainties and variables beyond ACERINOX's control that can adversely affect them.

These forward-looking statements and information do not constitute historical facts and can generally be identified by the use of terms such as "expects", "anticipates", "believes", "plans", "estimates" and similar expressions. ACERINOX, S.A. believes they all are reasonable but are not a guarantee of future performance, prices, results of operations, benefits or dividend payout policies. ACERINOX, S.A. future financial condition, financial ratios, business, results of operations and dividends could differ materially from those expressed or implied in or projected by such forward-looking statements, information and forecasts.

All forward-looking statements included herein are based on information available on the date hereof. Except as required by applicable law, ACERINOX, S.A. does not undertake any obligation to publicly update or revise any forward-looking statements and information, even in the event of new information being published or new events occurring.

Investors, holders of ACERINOX, S.A. securities and shareholders in ACERINOX, S.A. are cautioned not to place undue reliance on the forward-looking statements and information, which speak only as of the date they were made. All subsequent oral or written forward-looking statements or information attributable to ACERINOX, S.A. or any of its members, directors, officers, employees or any persons acting on its behalf are expressly qualified in their entirety by this cautionary statement.

No representation or warranty, express or implied, is made as to, and no reliance should be placed on, the fairness, accuracy, completeness or correctness of the information or opinions contained herein. None of the Company or any of its affiliates, advisors or representatives shall have any liability whatsoever for any loss arising from any use of this document, or its contents, or otherwise arising in connection with this document. Moreover, this document nor any part of it constitutes a contract, nor may it be used for incorporation into or interpretation of any contract or other type or agreement.

The points contained in this disclaimer must be taken fully into account by all persons or entities obliged to take decisions or to draw up or to publish opinions on securities issued by ACERINOX, S.A., in particular, by the analysts and investors reading this document. All the aforesaid persons are invited to consult the public documentation and information that ACERINOX, S.A. reports to or files with the bodies responsible for supervising the main securities market and, in particular, with the Spanish National Securities Market Commission (CNMV in its Spanish initials).

Improvement quarter on quarter



Q1 MARKET HIGHLIGHTS

- Improvement in market activity over Q4 2019
- Reduction of raw material prices
- COVID-19 already impacting in Q1

Europe

- Imports market share around 25% (flat products)
- Base prices remained low but stable
- Provisional HR antidumping measures approved
- Antisubsidy investigation ongoing

USA

- Economy and Stainless market remained robust
- Low inventory levels
- Low imports (Section 232)

Asia

- Irrational overproduction against the backdrop of very weak demand
- High level of stocks
- Prices collapsing

Q1 ACERINOX HIGHLIGHTS

- Acquisition of VDM Metals
- Strong balance sheet to face the current situation
- Excellent liquidity position (1.5 billion EUR)
- Net sales impacted by alloy surcharge decrease
- Q1 Production:
 - +22% melting production QoQ
 - -5% melting production YoY
- Q1 EBITDA:
 - +15% EBITDA QoQ
 - -6% EBITDA YoY
- EBITDA margin remains at 7%
- Downward inventory adjustment of 16 million EUR
- Working Capital increased due to higher activity
- Debt increased mainly due to VDM acquisition

Q1 Main Financial Figures



Million EUR

	Q1 2019	Q1 2020	Variation Q1 2020/2019	Q4 2019	Variation Q1 2020/Q4 2019
Net Sales	1,202	1,159	-4%	1,093	6%
EBITDA	90	85	-6%	74	15%
Results before Taxes and Minorities	45	41	-9%	-135	
Results after Taxes and Minorities	33	28	-14%	-173	
		070		4.44	
Free Cash Flow (before dividends)	17	-373		141	
Net Financial Debt	573	854 (*)	49%	495	73%
Employees	6,768	6,507	-4%	6,605	-1%

Activity improved compare to Q4

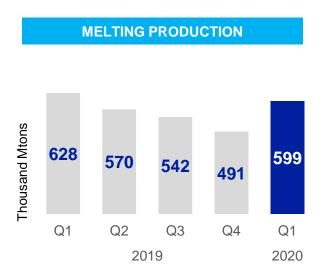
Negative inventory adjustment 16 million EUR

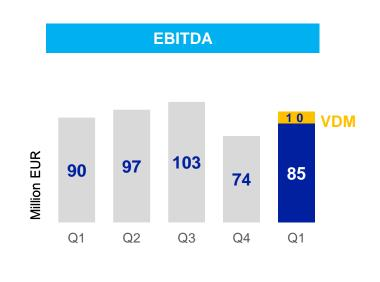
Low level of prices

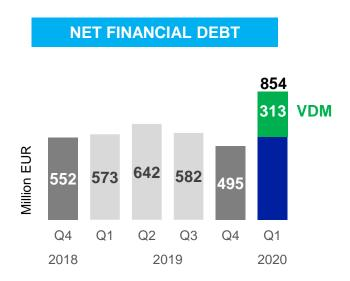
(*) On the 17th March, Acerinox closed the acquisition of VDM Metals

Good quarterly figures in a pre crisis environment









Net debt increased due to:

Consistant EBITDA through the quarters

313 million EUR paid for VDM

Change in operating WC increased by 65 million EUR



Managing the challenges of 2020 with COVID-19

Overview of current situation



Market

- Globally PMIs are collapsing and economic data continues to deteriorate
- Many industries are totally shut down under Government instructions
- The demand pattern is not homogeneous across countries/regions
- Some industries are performing better than others (such as food/medical)
- Industries will restart over time, dependant upon Government orders
- The question mark still remains over the shape of the recovery thereafter

Acerinox

- Acerinox Europa, Roldán and Inoxfil are working with low levels of capacity utilization
- NAS keeps on operating as an essential industry in the USA but the activity levels are deteriorating through the quarter
- Columbus and Bahru, after temporary closure due to Governments lock downs in South Africa and Malaysia, will both reopen in May
- VDM business supported by strong order backlog

How Acerinox is facing this crisis

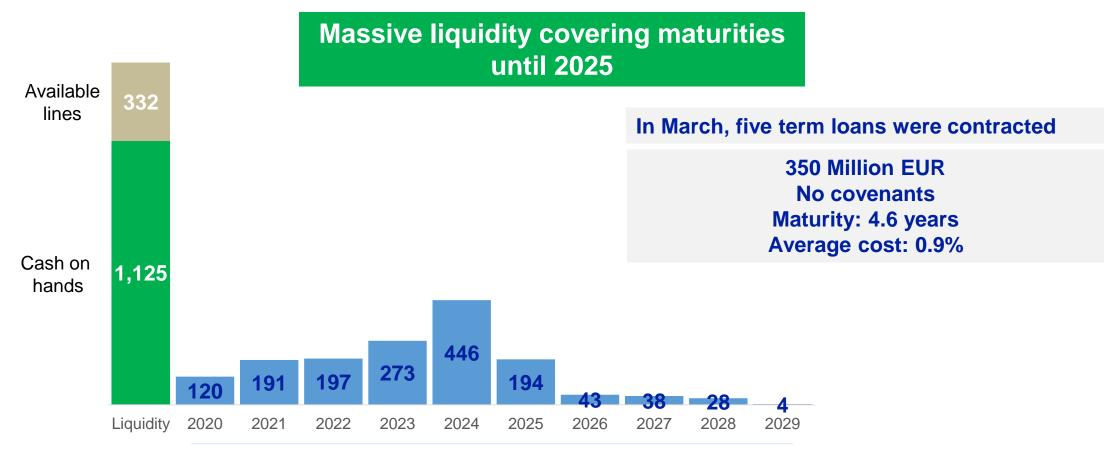


- 1. Liquidity is key
- 2. Balance sheet already in a good shape
- 3. Lessons learnt from 2008
- 4. Our long term strategy remains intact

Liquidity is key



Million EUR




Long-term maturities

Balance sheet already in a good shape



Million EUR



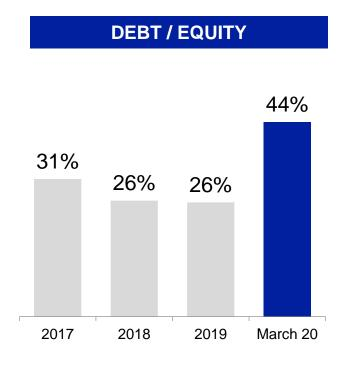
Group's financial strength ensures that current environment should not impact Acerinox liquidity

The total gross debt, 1,980 million euros, is free of covenants on results

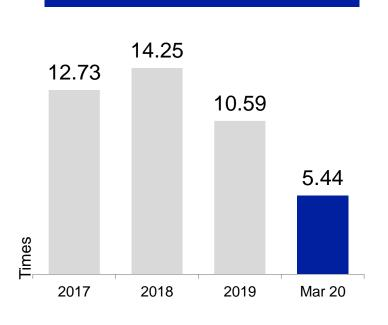
The weighted average cost of term debt is 1.4%

Even post VDM acquisition Balance Sheet metrics remain very strong









EBIT / INTEREST EXPENSE





Reducing fixed costs:

- Negotiating temporary lay offs in Spain
- Applying flexibility within US labour legislation
- Adapting maintenance relative to production levels
- Reducing the cost of subcontractors based on activity levels

Capital allocation will be focused on liquidity:

- Reducing CAPEX
- Reducing net working capital needs
- General Shareholders' Meeting has been postponed

Cash is king

Our long term strategy remains intact





- Intense balance sheet focus that allow us an efficient capital allocation
- Constantly improving due to digitalization and 360° planning, cost reduction programs and optimizing the commercial network
- Added value enhanced by VDM metals and constant review of all the assets of the Group
- Sustainability is the core of our business model
- Acerinox is Circular Economy





Why does VDM Metals add value?

Market leader with growth Potential

Technology innovation and product excellence

- Globally #1 in specialty alloys market
- Reputation of excellence and strong brand name
- Significant growth potential in specialty alloys
- Innovation leader with excellent R&D know-how
- Company with the most product patents in the Industry
- Able to supply a full spectrum of high quality specialty alloys

Why does VDM Metals add value to Acerinox Group?

Enhancement and diversification of product mix and synergy potential

- Complementary product with similar end uses
- Expertise in projects and tailor-made solutions
- Boost sales with a wider product portfolio
- Potential to create an R&D leader
- Potential synergies of at least €14 million per annum
- Synergies beyond synergies

VDM integration process



On March 17 Acerinox closed the purchase of VDM Metals

Transition process launched to ensure business continuity and prioritize the long-term vision

The current work plan is divided into 18 areas and includes a specific integration team

In 100 days, the operational and synergy plan will be reviewed, as well as the processes and tools necessary to monitor and carry it out



VDM integration: consolidation from March 2020

Million EUR

	Acerinox Q1 2020	VDM March 2020	ACX+VDM Proforma Q1	Proforma Q1 / Acerinox Q1 2019
Net turnover	1,159	71	1,229	2%
EBITDA	85	10	94	5%
D&A	(40)	(2)	(42)	-5%
EBIT	44	8	52	15%
Financial expenses	(3)	(3)	(6)	6934%
Results before taxes	41	4	46	1%
Net Result	28	2	30	-7%

Outlook and conclusions



- 2020 will be incredibly challenging
- The duration of any downturn is currently impossible to predict
- Acerinox is in a very strong shape now to weather any storm:
 - Strong liquidity position
 - Balance sheet remains robust
- We have numerous levers to pull to protect the business
- We are always focused on controlling the controllable aspects of our business
- We know how to do it. We have a management team that took Acerinox through 2008/2009
- VDM will add diversification and stability in the short and long term
- We will continue to focus on our long term strategy
- Acerinox will come out stronger than it went in



VALUE CREATION FOR ALL STAKEHOLDERS

